



# High Resolution 16:9 Widescreen Professional LCD Monitor with HDMI<sup>®</sup> Interface for IP Surveillance Applications



### High Resolution 16:9 Widescreen Professional LCD Monitor

The GD-W232 is a 23-inch Full HD (1920x1080 resolution) LCD monitor, while the 19-inch GD-W192 supports images up to WXGA (1366x768 resolution). Both models feature 16:9 widescreen anti-glare screens.

### **HDMI® Standard Compliant**

An HDMI® interface provides support for IP-based surveillance systems. Standard-compliant HDMI® also means full compatibility with HDCP.

### **3D Comb Filter**

The 3D comb filter minimises video artefacts associated with composite video input, such as dot crawl, for a sharper, cleaner image, making the monitor especially suited for surveillance and monitoring applications.

### All-Metal Cabinet and Durable Design

The robust all-metal cabinet and the durable overall design of the monitor answers the needs of professional users for reliable equipment that will stand up to constant and heavy use.

- LED backlighting is energy efficient and allows for mercury-free manufacture.
- Multi-language on-screen supports English, German, French, Italian, and Spanish.
- HDMI® In x 1, Video In/Out x 2, S-Video In/Out x 1, RGB In x 1, Audio In x 1, PC Stereo In x 1
- Built-in 0.5W x 0.5W speakers
- EIA standard rack mountable (GD-W232:9U/GD-W192:7U)
- Other features
  - 16.7 million display colours
  - 1,000:1 contrast ratio
  - 250cd/m<sup>2</sup> brightness
  - Viewing angles: 170°(horizontal), 160°(vertical)
  - Automatic PAL/NTSC detection

## **GD-W** Series

Specific	ations	GD-W232	GD-W192	
Display	Screen Size	23.0"	18.5"	
	LCD Panel	active matrix TFT non-glare LED backlight	active matrix TFT non-glare LED backlight	
	Effective Screen Size	Width : 509.1 mm Height : 286.4 mm Diagonal : 584.2 mm	Width : 409.8 mm Height : 230.4 mm Diagonal: 470.1 mm	
	Resolution	1920 x 1080 pixels	1366 x 768 pixels	
	Pixel Pitch	0.265 x 0.265 mm	0.300 x 0.300 mm	
	Brightness	250 cd/m <sup>2</sup>	250 cd/m <sup>2</sup>	
	Contrast Ratio	1000:1	1000:1	
	Aspect Ratio	16:9	16:9	
	Viewing Angle (H/V)	170°/160°	170°/160°	
	Display Colour	1,670 (10 000)	1,670 (10 000)	
	Response Time	5 ms	5 ms	
	Video System	NTSC/PAL	NTSC/PAL	
	Panel Lifetime	30,000 hours	30,000 hours	
Dimension	Outline Dimension (w/Stand)	552 x 165 x 419 mm	448 x 182 x 367 mm	
	Net Weight	6.8 kg	5.0 kg	
Power	Energy Efficiency Class	С	В	
	On-mode Power Consumption	33.3 W	20.7 W	
	Annual Energy Consumption, based on the power consumption of the television operating 4 hours per day for 365 days. The actual energy consumption will depend on how the television is used.	49 kWh/year	30 kWh/year	
	Stand-by Mode Power Consumption	0.33 W	0.33 W	
	Electrical Ratings	AC 100 - 240 V (50Hz/60Hz) 1.2A	AC 100 - 240 V (50Hz/60Hz) 1.2A	
Circumstance	Operating Temperature	0°C - 40°C	0°C - 40°C	
	Operating Humidity	20% - 80% (non-condensing)	20% - 80% (non-condensing)	
Mounts	VESA Mounts Size	100 × 100 mm (M4, 8 mm)	100 × 100 mm (M4, 8 mm)	

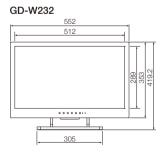
### Available Signals

	Frequency		Input Terminals		
Signal Type	Horizontal (kHz)	Vertical (Hz)	VIDEO 1/2 /S-VIDEO	RGB	HDMI
NTSC (3.58)	15.734	59.94	•	—	—
PAL	15.625	50.0	•	—	—
VGA	31.469	59.94	—	•	•
VGA TEXT	31.469	70.00	—	•	•
SVGA	35.156	56.251	—	•	•
SVGA	37.879	60.317	—	•	•
XGA	48.363	60.004	—	•	•
AGA	60.019	75.024	—	•	•
SXGA	63.981	60.020	—	•	•
WXGA	47.712	60.015	_	•	•
640 x 480p	—	_	—	—	•
720 x 480p	_		_	_	•
720 x 576p	—	_	—	—	•
1280 x 720p	—	—	—	—	•
1920 x 1080i	—	—	—	—	•
1920 x 1080p	_	_	_	_	•

: Acceptable — : Not acceptable

Optional Rack ■ **RK-C213D1GA** (for GD-W232) ■ **RK-C19W1GA** (for GD-W192)

### External Dimensions



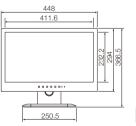
### 

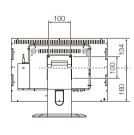
GD-W192

185

168

100





HDMI, the HDMI logo and High-Definition Multimedia Interface are trademarks or registered trademarks of HDMI Licensing LLC. All other brand or product names may be trademarks and or registered trademarks of their respective owners. Any rights not expressly granted herein are reserved.

165

Copyright© 2012, JVC KENWOOD Corporation. All Rights Reserved.



DISTRIBUTED BY

Terminals

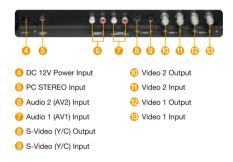
GD-W232







### GD-W232 / GD-W192



Simulated pictures. The values for weight and dimensions are approximate. E.&O.E. Design and specifications subject to change without notice.

182